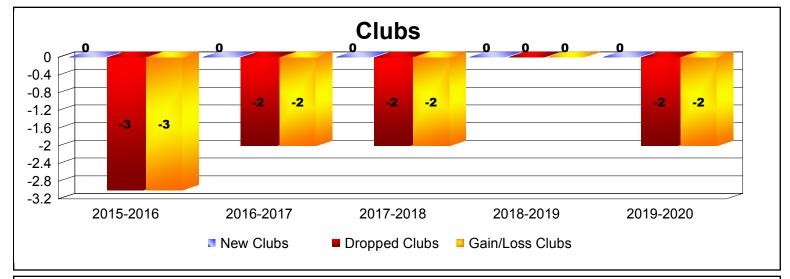
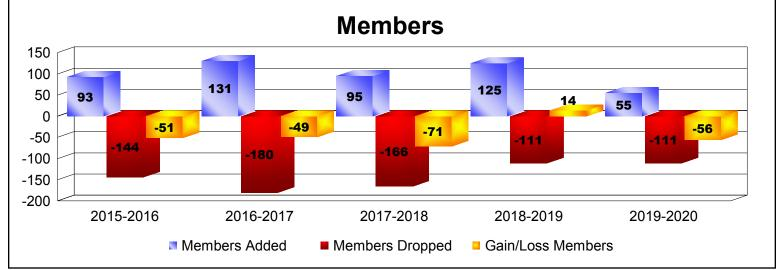
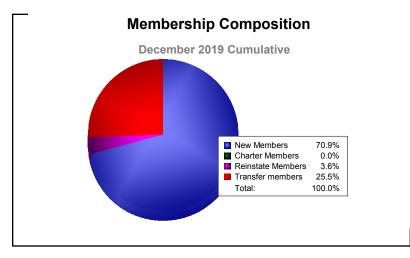
District 29 C

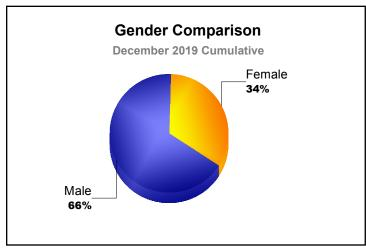
As of December 2019 Cumulative

Year	New Clubs	Dropped Clubs	Gain/ Loss Clubs	New Members	Charter Members	Reinstate Members	Transfer Members	Total Member Added	Total Members Dropped	Gain/ Loss Members
2015-2016	0	-3	-3	86	0	4	3	93	-144	-51
2016-2017	0	-2	-2	124	0	2	5	131	-180	-49
2017-2018	0	-2	-2	84	0	8	3	95	-166	-71
2018-2019	0	0	0	117	0	3	5	125	-111	14
2019-2020	0	-2	-2	39	0	2	14	55	-111	-56
Average	0	-2	-2	90	0	4	6	100	-142	-43









MBR0065 Page 1 of 1 1/6/2020 4:34:27AM